

GRANNY SQUARE MONTH

Day 6











Abbreviations (UK terms)

MR – magic ring Ch – chain St(s) – stitch(es) Htr – half treble Stdc – standing double crochet Sthtr – standing half treble Sttr – standing treble BL – back loop Sl st– slip stitch Pic– picot – 3ch, ss to 3rd ch from hook

What you will need:

- Knitcraft Cotton Blend in Mustard (yarn A), Yellow (yarn B), Light Blue (yarn C), Teal (yarn D)
- 5mm crochet hook
- Tapestry needle
- Scissors















Rnd1. With yarn A make a mr, ch1, 8htr into circle, slst in 1st htr. (8)



Rnd 2. Using yarn A, ch1, 2htr in each htr, slst in 1st htr, fasten off. (16)



Rnd 3. Join yarn C with a Sthtr on to any BL of rnd 2, 2BLhtr in next st, *1BLhtr, 2BLhtr* , rep from * to * until end, slst in 1st htr.(24)







Rnd 4. Using yarn C, ch1, *1htr in next 2 sts, 2htr in next st, rep from * to end, sl st in 1st htr. (32)



Rnd 5. Using yarn C, ch1, *1htr in next 3 sts, 2htr in next st, rep from * to end, sl st in 1st htr. (40)



Rnd 6. Using yarn C, ch1, *1htr in next 4 sts, 2htr in next st, rep from * to end, sl st in 1st htr. (48)




Find us at <u>@knitcrafthq</u> f 🙆 🎔





Rnd 7. Join yarn D with a Sttr in any st, (2tr, ch2, 3tr) in same st, *sk2, 3tr in next st, (sk 1, 3tr in next st) 3 times, sk2**, (3tr, ch2, 3tr) in next st, rep from * 3 times, ending last rep at **, sl st in 1st tr. (18 sts each side)



Rnd 8. Using yarn D, Slst to ch-2 sp, ch3 (counts as tr), (2tr, ch2, 3tr) in same sp, *(3tr between next 2 groups of 3tr) 5 times, **, (3tr, ch2, 3tr) in next ch-2 sp*, rep from * 3 times, ending last rep at **, sl st in 1st tr. Fasten off. (21 sts each side).



Rnd 9. Join yarn B in any ch-2 sp with Sttr, (tr, ch 2, 2tr in same sp), *tr in next 21 sts**, (2tr, ch2, 2tr) in next ch-sp,* rep from * 3 times, ending last rep at **, slst in 1st tr. (25 sts ech side) (100)



Find us at <u>@knitcrafthq</u> **f o**





Rnd 10. Using yarn B, sl st to ch-2 sp, ch1,* (1dc, ch2, 1dc) in ch-sp, dc in next 25sts**, rep from * 3 times, sl st in 1st dc. (27 sts each side) (108 sts)



You're going to make the sunrays now.

Rnd 11. Join yarn A in any fl of Rnd 2 with Stdc, htr and tr in same st, *(pic, tr, htr, dc, slst)** in next st, (dc, htr, tr) in next st rep from * 7 times, end last rep at **, sl st in 1dc.










Find us at <u>@knitcrafthq</u> **f o**




Rnd 12. Join yarn B with slst, around a htr of rnd 3 behind round 11 in the middle of one sunray, *ch3, sl st around htr in the middle of the next sunray, Rep from * 7 times, ch 3, slst in 1st slst.

Rnd 13 Using yarn B, ch1, *(htr, tr, dtr, pic, dtr, tr, htr) in next ch-3 sp* rep from * 7 times more, slst in 1st htr. Fasten off. Weave in ends.



Rnd 14 Yarn B, insert hook between 2 htr on rnd 1 and yon pull through loop. Insert hook beween the next 2 htr on rnd 1, yoh pull through loop making a chain, rep around rnd 1. Fasten off making chain join.



Find us at <u>@knitcrafthq</u> f 🙆 😏